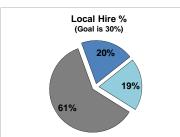
BUREAU OF CONTRACT ADMINISTRATION

DEPARTMENT OF PUBLIC WORKS, PUBLIC INFRASTRUCTURE STABILIZATION POLICY

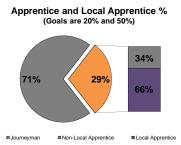
DCT Water Reclamation Plant Screw Pumps Installation & Upgrades SZD11256 SUMMARY OF LOCAL HIRING @ 99% COMPLETION (Reporting Periods: 10%, 30%, 50%, 70%, 90%) (August 2015 – May 2018)

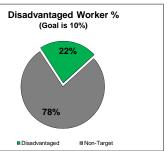


TIER 2

■ NON-LOCAL

TIER 1





| | Local Hours | | | | | Apprentice Hours | | | | Disadvantaged Hours | | | | |
|----------------|-------------|--------|-----------|--------|---------|---------------------|-------------------------|---------------------|-----------------------|-----------------------|---------------|------------|--------|---------------------|
| MONTH/YEAR | TIER 1 | TIER 2 | NON-LOCAL | TOTAL | LOCAL % | LOCAL APPRENTICE | NON-LOCAL APPRENTICE | TOTAL APPRENTICE | LOCAL APPRENTICE % | TOTAL APPRENTICE % | DISADVANTAGED | NON-TARGET | TOTAL | DISADVANTAGE D % |
| August 2015 | - | - | 25 | 25 | 0% | - | - | - | - | 0% | - | 25 | 25 | 0% |
| September 2015 | 32 | 16 | 126 | 174 | 28% | 32 | - | 32 | 100% | 18% | 32 | 142 | 174 | 18% |
| October 2015 | 206 | 185 | 1,269 | 1,659 | 24% | 206 | 64 | 270 | 76% | 16% | 206 | 1,453 | 1,659 | 12% |
| November 2015 | 135 | 276 | 1,085 | 1,496 | 27% | 127 | 104 | 231 | 55% | 15% | 285 | 1,211 | 1,496 | 19% |
| December 2015 | 229 | 353 | 1,747 | 2,329 | 25% | 229 | 228 | 457 | 50% | 20% | 275 | 2,054 | 2,329 | 12% |
| January 2016 | 209 | 154 | 1,277 | 1,639 | 22% | 209 | 80 | 289 | 72% | 18% | 165 | 1,474 | 1,639 | 10% |
| February 2016 | 169 | 163 | 1,397 | 1,729 | 19% | 169 | 225 | 394 | 43% | 23% | 220 | 1,509 | 1,729 | 13% |
| March 2016 | 137 | 168 | 1,747 | 2,051 | 15% | 137 | 409 | 545 | 25% | 27% | 316 | 1,736 | 2,051 | 15% |
| April 2016 | 127 | 207 | 1,307 | 1,641 | 20% | 199 | 382 | 580 | 34% | 35% | 311 | 1,330 | 1,641 | 19% |
| May 2016 | 244 | 194 | 497 | 934 | 47% | 276 | 120 | 396 | 70% | 42% | 316 | 618 | 934 | 34% |
| June 2016 | 216 | 296 | 394 | 906 | 57% | 360 | 32 | 392 | 92% | 43% | 352 | 554 | 906 | 39% |
| July 2016 | 116 | 48 | 223 | 387 | 42% | 116 | 8 | 124 | 94% | 32% | 116 | 271 | 387 | 30% |
| August 2016 | 152 | 193 | 574 | 919 | 38% | 232 | 104 | 336 | 69% | 37% | 232 | 687 | 919 | 25% |
| September 2016 | 186 | 332 | 542 | 1,060 | 49% | 232 | 66 | 298 | 78% | 28% | 352 | 708 | 1,060 | 33% |
| October 2016 | 212 | 88 | 80 | 380 | 79% | 100 | - | 100 | 100% | 26% | 172 | 208 | 380 | 45% |
| November 2016 | 224 | 31 | 176 | 431 | 59% | 104 | 32 | 136 | 76% | 32% | 104 | 327 | 431 | 24% |
| December 2016 | 554 | 200 | 1,091 | 1,845 | 41% | 338 | 304 | 642 | 53% | 35% | 338 | 1,507 | 1,845 | 18% |
| January 2017 | 339 | 124 | 337 | 800 | 58% | 220 | 207 | 427 | 52% | 53% | 220 | 580 | 800 | 28% |
| February 2017 | 167 | 181 | 84 | 432 | 81% | 180 | - | 180 | 100% | 42% | 180 | 252 | 432 | 42% |
| March 2017 | 359 | 461 | 361 | 1,180 | 69% | 286 | 64 | 350 | 82% | 30% | 341 | 839 | 1,180 | 29% |
| April 2017 | 263 | 304 | 357 | 924 | 61% | 308 | 75 | 383 | 80% | 41% | 292 | 632 | 924 | 32% |
| May 2017 | 291 | 357 | 187 | 835 | 78% | 355 | 4 | 359 | 99% | 43% | 355 | 480 | 835 | 43% |
| June 2017 | 324 | 242 | 342 | 908 | 99% | 333 | 8 | 341 | 98% | 38% | 333 | 575 | 908 | 37% |
| July 2017 | 136 | 26 | 114 | 276 | 59% | 80 | - | 80 | 100% | 29% | 80 | 196 | 276 | 29% |
| August 2017 | 97 | 79 | 52 | 228 | 77% | 35 | - | 35 | 100% | 15% | 35 | 193 | 228 | 15% |
| September 2017 | 25 | 118 | 139 | 282 | 51% | 68 | - | 68 | 100% | 24% | 68 | 214 | 282 | 24% |
| October 2017 | - | 200 | 41 | 241 | 83% | 52 | - | 52 | 100% | 21% | 62 | 179 | 241 | 26% |
| November 2017 | - | 16 | 56 | 72 | 22% | - | - | - | - | 0% | - | 72 | 72 | 0% |
| December 2017 | - | - | 18 | 18 | 0% | - | - | - | - | 0% | - | 18 | 18 | 0% |
| January 2018 | | 16 | 8 | 24 | 67% | - | - | - | - | 0% | | 24 | 24 | 0% |
| February 2018 | 6 | - | 28 | 34 | 18% | 6 | - | 6 | 100% | 18% | 6 | 28 | 34 | 18% |
| March 2018 | | - | - | - | - | - | - | | - | - | - | - | - | - |
| April 2018 | - | 8 | 44 | 52 | 15% | - | - | | - | 0% | 8 | 44 | 52 | 15% |
| May 2018 | - | 48 | - | 48 | 100% | - | - | | - | 0% | 48 | - | 48 | 100% |
| TO DATE | 5,153 | 5,080 | 15,721 | 25,953 | 39% | 4,986 | 2,515 | 7,501 | 66% | 29% | 5,818 | 20,136 | 25,953 | 22% |

Data: Certified Payroll Reports

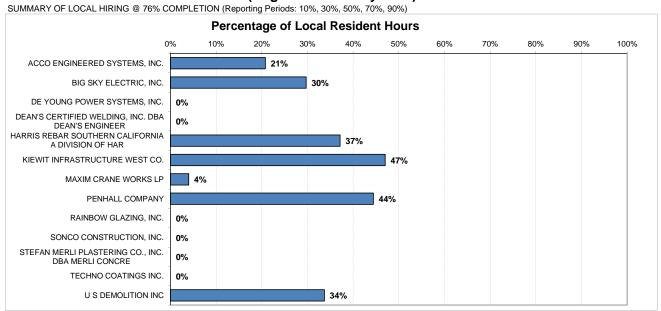
Local: Work hours performed by individuals whose primary residence is within Tier 1 or 2 zip code areas.

Tier 1: 50001, 50002, 50003, 50005, 50005, 50005, 50006, 50001, 50011, 50012, 50013, 50014, 50016, 50016, 50016, 50016, 50016, 50016, 50016, 50021, 50022, 50021, 50022, 50022, 50023, 50037, 50038, 50037, 50038, 50043, 50044, 50046, 5

9130, 9131, 9132, 9142, 9132, 9142, 9132, 9142, 9132, 9142, 9135, 9140, 9136,

DCT Water Reclamation Plant Screw Pumps Installation & Upgrades SZD11256 Contractor Summary for Local Residents

(August 2015 -- May 2018)

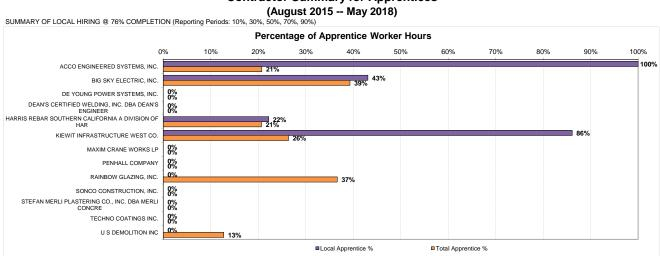


| CONTRACTOR | | HOU | IRS | | # OF WORKERS | | | | |
|---|--------|-----------|--------|---------|--------------|-----------|-------|---------|--|
| | Local | Non-Local | Total | Local % | Local | Non-Local | Total | Local % | |
| ACCO ENGINEERED SYSTEMS, INC. | 16 | 61 | 77 | 21% | 2 | 3 | 5 | 40% | |
| BIG SKY ELECTRIC, INC. | 2,187 | 5172 | 7,359 | 30% | 4 | 11 | 15 | 27% | |
| DE YOUNG POWER SYSTEMS, INC. | 0 | 62 | 62 | 0% | 0 | 3 | 3 | 0% | |
| DEAN'S CERTIFIED WELDING, INC. DBA DEAN'S ENGINEER | 0 | 80 | 80 | 0% | 0 | 3 | 3 | 0% | |
| HARRIS REBAR SOUTHERN CALIFORNIA A D | 194 | 328 | 522 | 37% | 6 | 8 | 14 | 43% | |
| KIEWIT INFRASTRUCTURE WEST CO. | 7,653 | 8,622 | 16,275 | 47% | 11 | 37 | 48 | 23% | |
| MAXIM CRANE WORKS LP | 18 | 431 | 449 | 4% | 1 | 20 | 21 | 5% | |
| PENHALL COMPANY | 16 | 20 | 36 | 44% | 1 | 1 | 2 | 50% | |
| RAINBOW GLAZING, INC. | 0 | 360 | 360 | 0% | 0 | 6 | 6 | 0% | |
| SONCO CONSTRUCTION, INC. | 0 | 178 | 178 | 0% | 0 | 1 | 1 | 0% | |
| STEFAN MERLI PLASTERING CO., INC. DBA N | 0 | 12 | 12 | 0% | 0 | 1 | 1 | 0% | |
| TECHNO COATINGS INC. | 0 | 104 | 104 | 0% | 0 | 5 | 5 | 0% | |
| U S DEMOLITION INC | 148 | 291 | 439 | 34% | 1 | 3 | 4 | 25% | |
| TOTALS | 10,232 | 15,721 | 25,953 | 39% | 26 | 102 | 128 | 20% | |

Local: Work hours performed by individuals whose primary residence is within Tier 1 or 2 zip code areas.

DCT Water Reclamation Plant Screw Pumps Installation & Upgrades SZD11256 **Contractor Summary for Apprentices**





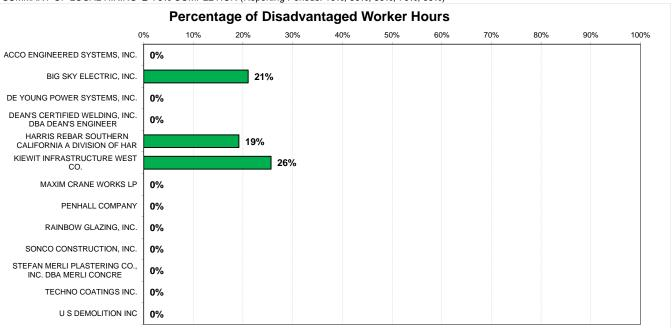
| CONTRACTOR | HOURS | | | | | | | # OF WORKERS | | | | | | |
|----------------------------------|------------------|-------------------------|------------------|-------------|--------------------|--------------------|------------------|-------------------------|------------------|---------------|--------------------|--------------------|--|--|
| | Local Apprentice | Non-Local Apprentice | Total Apprentice | Total Hours | Local Apprentice % | Total Apprentice % | Local Apprentice | Non-Local Apprentice | Total Apprentice | Total Workers | Local Apprentice % | Total Apprentice % | | |
| ACCO ENGINEERED SYSTEMS, INC. | 16 | 0 | 16 | 77 | 100% | 21% | 2 | 0 | 2 | 5 | 100% | 40% | | |
| BIG SKY ELECTRIC, INC. | 1,247 | 1,647 | 2,894 | 7,359 | 43% | 39% | 2 | 3 | 5 | 15 | 40% | 33% | | |
| DE YOUNG POWER SYSTEMS, INC. | 0 | 0 | 0 | 62 | _ | 0% | 0 | 0 | 0 | 3 | | 0% | | |
| DEAN'S CERTIFIED WELDING, INC. D | 0 | 0 | 0 | 80 | - | 0% | 0 | 0 | 0 | 3 | _ | - 0% | | |
| HARRIS REBAR SOUTHERN CALIFOR | 24 | 84 | 108 | 522 | 22% | 21% | 1 | 4 | 5 | 14 | 20% | 36% | | |
| KIEWIT INFRASTRUCTURE WEST CO | 3,699 | 596 | 4,295 | 16,275 | 86% | 26% | 5 | 3 | 8 | 48 | 63% | 17% | | |
| MAXIM CRANE WORKS LP | 0 | 0 | 0 | 449 | _ | 0% | 0 | 0 | 0 | 21 | | 0% | | |
| PENHALL COMPANY | 0 | 0 | 0 | 36 | - | 0% | 0 | 0 | 0 | 2 | | 0% | | |
| RAINBOW GLAZING, INC. | 0 | 132 | 132 | 360 | 0% | 37% | 0 | 3 | 3 | 6 | 0% | 50% | | |
| SONCO CONSTRUCTION, INC. | 0 | 0 | 0 | 178 | - | 0% | 0 | 0 | 0 | 1 | | 0% | | |
| STEFAN MERLI PLASTERING CO., INC | 0 | 0 | 0 | 12 | | 0% | 0 | 0 | 0 | 1 | | 0% | | |
| TECHNO COATINGS INC. | 0 | 0 | 0 | 104 | _ | 0% | 0 | 0 | 0 | 5 | | 0% | | |
| U S DEMOLITION INC | 0 | 56 | 56 | 439 | 0% | 13% | 0 | 1 | 1 | 4 | 0% | 25% | | |
| TOTALS | 4,986 | 2,515 | 7,501 | 25,953 | 66% | 29% | 10 | 14 | 24 | 128 | 42% | 19% | | |

Local Apprentice: Work hours performed by an apprentice who is indentured in a bona fide Labor/Management construction apprenticeship program, registered and approved by the State of California Department of INdustrial Relations or Division of Apprenticeship Standards (DAS) and whose primary place of residence is within Tier 1 or 2 zip code areas.

DCT Water Reclamation Plant Screw Pumps Installation & Upgrades SZD11256 Contractor Summary for Disadvantaged Workers

(August 2015 -- May 2018)

SUMMARY OF LOCAL HIRING @ 76% COMPLETION (Reporting Periods: 10%, 30%, 50%, 70%, 90%)



| CONTRACTOR | | HOU | IRS | # OF WORKERS | | | | |
|---|---------------|------------|--------|-----------------|---------------|------------|-------|-----------------|
| | Disadvantaged | Non-Target | Total | Disadvantaged % | Disadvantaged | Non-Target | Total | Disadvantaged % |
| ACCO ENGINEERED SYSTEMS, INC. | 0 | 77 | 77 | 0% | 0 | 5 | 5 | 0% |
| BIG SKY ELECTRIC, INC. | 1,547 | 5,812 | 7,359 | 21% | 2 | 13 | 15 | 13% |
| DE YOUNG POWER SYSTEMS, INC. | 0 | 62 | 62 | 0% | 0 | 3 | 3 | 0% |
| DEAN'S CERTIFIED WELDING, INC. DBA DEAN'S ENGINEER | 0 | 80 | 80 | 0% | 0 | 3 | 3 | 0% |
| HARRIS REBAR SOUTHERN CALIFORNIA A [| 100 | 422 | 522 | 19% | 3 | 11 | 14 | 21% |
| KIEWIT INFRASTRUCTURE WEST CO. | 4,171 | 12,105 | 16,275 | 26% | 6 | 42 | 48 | 13% |
| MAXIM CRANE WORKS LP | 0 | 449 | 449 | 0% | 0 | 21 | 21 | 0% |
| PENHALL COMPANY | 0 | 36 | 36 | 0% | 0 | 2 | 2 | 0% |
| RAINBOW GLAZING, INC. | 0 | 360 | 360 | 0% | 0 | 6 | 6 | 0% |
| SONCO CONSTRUCTION, INC. | 0 | 178 | 178 | 0% | 0 | 1 | 1 | 0% |
| STEFAN MERLI PLASTERING CO., INC. D | 0 | 12 | 12 | 0% | 0 | 1 | 1 | 0% |
| TECHNO COATINGS INC. | 0 | 104 | 104 | 0% | 0 | 5 | 5 | 0% |
| U S DEMOLITION INC | 0 | 439 | 439 | 0% | 0 | 4 | 4 | 0% |
| TOTALS | 5,818 | 20,136 | 25,953 | 22% | 11 | 117 | 128 | 9% |

Disadvantaged: Work hours performed by any individual whose primary place of residence is within the City of Los Angeles and who prior to commencing work on a Covered Project, has been certified by the Jobs Coordinator as either:

⁽a) having a household income of less than 50% of the Area Median Income (AMI), or

⁽b) faces at least one of the following barriers to employment: being homeless, receiving public assistance, lacking a GED or high school diploma, having a history of involvement with the justice system, being a single parent, or suffering from chronic unemployment or underemployment.