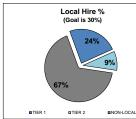
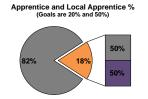
BUREAU OF CONTRACT ADMINISTRATION DEPARTMENT OF PUBLIC WORKS, PUBLIC INFRASTRUCTURE STABILIZATION POLICY

MACHADO LAKE ECOSYSTEM REHABILITATION
Adjusted SUMMARY OF LOCAL HIRING COMPLETION (Reporting Periods: 10%, 30%, 50%, 70%, 90%)
(June 2014 - December 2017)





■Journeyman ■Non-Local Apprentice ■Local Apprentice



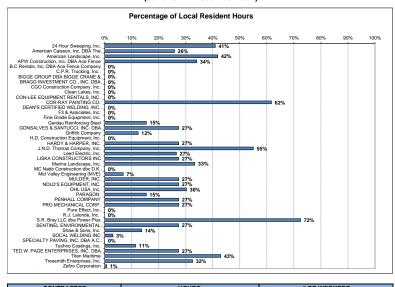
November 2014 1.29 1.20 3.75 2.00 72 73% 3.00 3.20 3	MONTHOVEAD	Local Hours					Apprentice Hours					Disadvantaged Hours			
April 2014 388 311 173 872 80% 231 52 283 82% 32% 291 581 872	WONTH/YEAR	TIER 1	TIER 2	NON-LOCAL	TOTAL	LOCAL %		NON-LOCAL APPRENTICE	TOTAL APPRENTICE	LOCAL APPRENTICE %		DISADVANTAGED	NON-TARGET	TOTAL	DISADVANTAGE %
May 2014	March 2014	-						-							90%
June 2014	April 2014														33%
Supplementary Supplementar															20%
Nagust 2014 582 319 3.774 4.674 19% 498 190 6.88 72% 15% 714 3.960 4.674	June 2014														18%
Sectember 2014	July 2014			2,957			365					525			15%
December 2014 1.299	August 2014														15%
November 2014	September 2014			4,071								746	4,106		15%
December 2014 658	October 2014														17%
January 2015 1,263 721 2,626 4,611 43% 602 303 905 67% 20% 779 3,832 4,611 February 2015 1,674 1,014 3,074 5,762 47% 913 211 1,123 81% 1,9% 818 4,944 5,762 March 2015 2,013 1,597 2,772 6,382 57% 951 86 1,037 92% 16% 747 5,635 6,382 6,712 747 747 747 747 748	November 2014														17%
February 2015	December 2014														13%
Narch 2015	January 2015														17%
April 2015	February 2015	1,674		3,074	5,762	47%	913	211		81%	19%	818	4,944	5,762	14%
May 2015	March 2015														12%
	April 2015	1,940		3,998											11%
July 2015 1,922 1,191 4,386 7,498 42% 621 367 988 63% 13% 1,213 6,285 7,498 August 2015 1,777 996 4,994 7,677 35% 478 494 9972 49% 13% 1,231 6,285 7,498 October 2015 1,094 339 3,855 5,288 27% 296 248 544 54% 10% 798 4,490 5,288 October 2015 1,330 216 4,666 6,232 25% 507 299 776 65% 12% 1,124 5,108 6,232 December 2015 1,437 800 4,204 6,441 35% 442 612 1,064 42% 16% 1,108 5,339 3,61 4,625 25% 392 356 748 52% 16% 614 4,011 4,625 56% 392 356 748 52% 16% 614 4,011	May 2015														15%
Nagus 2015 1,077 906 4,994 7,677 35% 478 494 972 49% 13% 1,301 6,376 7,677															14%
September 2015 1,094 339 3,855 5,288 27% 296 248 544 54% 10% 798 4,490 5,288 0.0 ctobar 2015 1,350 216 4,666 6,232 25% 507 269 776 65% 12% 1,124 5,108 6,232 1.0 ctobar 2015 913 300 3,292 4,505 27% 591 361 952 62% 21% 1,109 3,396 4,505 0.0 ctobar 2016 1,437 800 4,204 6,441 35% 442 612 1,054 42% 10% 1,286 5,155 6,441 3,640 4,260 1,212 231 5,239 6,682 22% 480 531 1,010 47% 15% 1,107 5,575 6,682 6,682 1,124 2,214 2,2															16%
Display 2015 913 300 3.992 4.506 6.232 25% 507 269 776 65% 12% 1.124 5.108 6.232															17%
November 2015															15%
December 2015															18%
Insura 2016 1,108 56 3,461 4,625 25% 392 356 748 65% 16% 614 4,011 4,625															25%
February 2016															20%
March 2016															13%
April 2016															17%
May 2016 1,822 510 4,833 7,165 33% 606 1,029 1,635 37% 23% 940 6,225 7,165 June 2016 2,405 1,018 8,992 12,414 28% 1,045 1,666 2,711 39% 22% 857 11,557 12,414 July 2016 1,983 1,331 9,282 26% 937 1,314 2,261 42% 18% 509 12,319 12,828 August 2016 2,207 629 8,236 11,071 26% 711 1,759 2,470 29% 22% 514 10,557 11,071 26% 711 1,759 2,470 29% 22% 514 10,557 11,071 26% 711 1,759 2,470 29% 22% 514 10,557 11,071 26% 50 2,124 39% 21% 857 9,429 10,288 10,288 2,142 39% 24% 779 9,603 10,382 10,289 </td <td></td> <td>15%</td>															15%
June 2016 2, 405 1,018 8,992 12,414 28% 1,045 1,666 2,711 39% 22% 857 11,557 12,414 July 2016 1,983 1,338 9,508 12,828 26% 937 1,314 2,251 42% 18% 509 12,319 12,828 August 2016 2,207 629 8,236 11,071 26% 711 1,759 2470 29% 22% 514 10,557 11,071 September 2016 2,680 542 7,083 10,286 31% 830 1,284 2,124 39% 21% 857 9,429 10,286 November 2016 2,985 494 6,903 10,382 34% 1,036 1,417 2,433 42% 779 9,003 10,382 November 2016 1,981 569 5,433 7,962 32% 788 1,251 2,039 39% 26% 564 7,399 7,962 December 2															14%
July 2016 1,983 1,338 9,508 12,828 26% 937 1,314 2,251 42% 18% 509 12,319 12,828 August 2016 2,207 629 8,236 11,017 126% 711 1,759 2,247 29% 22% 614 10,557 11,071 Sentember 2016 2,680 542 7,083 10,286 31% 830 1,294 2,124 39% 21% 857 9,429 10,286 Cutcher 2016 2,985 494 6,903 10,382 34% 1,036 1,417 2,453 42% 24% 779 9,603 10,382 Nevember 2016 2,985 698 5,433 7,962 32% 788 1,251 2,039 39% 564 7,399 7,962 December 2016 2,933 362 4,901 7,625 36% 920 988 1,918 48% 25% 566 7,060 7,625 36% 920															13%
August 2016 2_207 6.29 8_236 11,071 26% 711 1,759 2_470 29% 22% 514 10,557 11,071 September 2016 2_680 542 7,083 10,286 31% 830 1,294 2_144 39% 21% 857 9_429 10,286 October 2016 2_985 494 6,903 10,382 34% 1,036 1,417 2_453 42% 24% 779 9,603 10,382 November 2016 1,981 569 5,433 7,962 32% 788 1,251 2,039 39% 26% 564 7,399 7,962 December 2016 2,993 632 4,901 7,625 36% 920 998 1,918 48% 25% 566 7,060 7,625 January 2017 1,235 388 2,152 3,864 44% 474 467 1,041 59% 27% 377 3,415 3,792 <t< td=""><td></td><td></td><td></td><td></td><td></td><td></td><td></td><td></td><td></td><td></td><td></td><td></td><td></td><td></td><td>7%</td></t<>															7%
Sectember 2016 2,680 542 7,083 10,286 31% 830 1,294 2,124 39% 21% 857 9,429 10,286 October 2016 2,985 494 6,903 10,382 34% 1,036 1,417 2,433 42% 24% 779 9,603 10,382 November 2016 1,981 559 5,433 7,962 32% 788 1,251 2,039 39% 26% 564 7,399 7,962 December 2016 2,093 632 4,901 7,625 36% 920 998 1,918 48% 25% 566 7,060 7,625 January 2017 1,235 388 2,169 3,792 43% 615 426 1,041 59% 27% 377 3,415 3,792 February 2017 1,417 295 2,152 3,864 44% 474 467 941 59% 24% 322 3,542 3,864 March 2017 2,142 426 3,698 6,66 41% 353 992 1,345 26% 21% 427 5,839 6,266 April 2017 2,007 120 3,516 5,643 38% 295 623 918 32% 16% 393 5,250 5,643 May 2017 1,003 - 1,586 2,589 39% 96 244 340 28% 13% 375 2,214 2,589 June 2017 1,560 732 1,914 4,206 54% 288 335 623 46% 15% 428 3,779 4,206 August 2017 630 - 643 1,273 49% - 88 8 0% 11% 395 878 1,273 September 2017 2,007 117 - 112 229 51% - 9 - 0% 18 2 20 December 2017 - 104 104 0% - 104 0% - 0% - 0% - 0% 104 104															4%
Decide 2016 2.985															5%
November 2016 1,961 569 5,433 7,962 32% 788 1,251 2,039 39% 26% 564 7,399 7,962 December 2016 2,093 632 4,901 7,625 36% 920 998 1,191 4,87% 25% 566 7,060 7,625 January 2017 1,235 388 2,169 3,792 43% 615 426 1,041 59% 27% 377 3,415 3,792 February 2017 1,417 295 2,152 3,864 44% 474 467 941 50% 24% 322 3,542 3,864 March 2017 2,142 426 3,698 6,666 41% 353 992 1,345 26% 21% 427 5,639 6,266 Apri 2017 2,007 120 3,516 5,643 38% 295 623 918 32% 16% 393 5,250 5,643 May 2017 1,003 - 1,586 2,589 39% 96 244 340 28% 13% 375 2,214 2,589 June 2017 1,560 732 1,914 4,206 54% 288 335 623 46% 15% 428 3,779 4,206 July 2017 1,070 336 1,158 2,564 55% 96 64 160 60% 6% 283 2,281 2,564 August 2017 230 - 643 1,273 49% - 8 8 8 0% 1% 395 878 1,273 September 2017 230 - 500 730 32% - 4 4 0% 1% 158 572 730 October 2017 117 - 112 229 51% - 0% 9 - 0% 18 2 20 December 2017 - 104 104 0% - 104 0% - 0% - 0% 0% - 104 104															8%
December 2016 2,093 632 4,901 7,625 36% 920 998 1,918 48% 25% 566 7,060 7,625 January 2017 1,235 388 2,169 3,792 43% 615 426 1,041 59% 27% 377 3,415 3,792 February 2017 1,417 295 2,152 3,864 44% 474 467 941 50% 24% 322 3,542 3,864 March 2017 2,142 426 3,698 6,266 41% 353 992 1,345 26% 21% 427 5,839 6,266 April 2017 2,007 120 3,516 5,643 38% 295 623 918 32% 16% 393 5,250 5,643 May 2017 1,003 - 1,586 2,589 39% 96 244 340 228% 13% 375 2,214 2,589 June 2017 1,560 732 1,914 4,206 54% 288 335 623 46% 15% 428 3,779 4,206 July 2017 1,070 336 1,158 2,564 55% 96 64 160 60% 6% 283 2,281 2,564 August 2017 530 - 643 1,273 49% - 8 8 8 0% 11% 395 878 1,273 September 2017 230 - 500 730 32% - 4 4 0% 1% 158 572 730 October 2017 117 - 112 229 51% - 0% 9 - 0% 93 136 229 December 2017 - 104 104 0% - 9 - 0% - 104 104															8%
January 2017 1,235 388 2,169 3,792 43% 615 426 1,041 59% 27% 377 3,415 3,792 February 2017 1,417 295 2,152 3,864 44% 474 467 941 55% 24% 322 3,542 3,884 March 2017 2,142 426 3,898 6,266 44% 353 992 1,345 26% 21% 427 5,839 6,266 Apri 2017 2,007 120 3,516 5,643 38% 295 623 918 32% 16% 393 5,250 5,643 May 2017 1,003 - 1,586 2,598 39% 96 244 340 28% 13% 375 2,214 2,599 June 2017 1,560 732 1,914 4,206 54% 288 335 623 46% 15% 428 3,779 4,206 July 2017 1,070 336 1,158 2,564 55% 96 64 160 60% 6% 283 2,281 2,564 August 2017 630 - 643 1,273 49% - 8 8 8 0% 11% 395 878 1,273 September 2017 230 - 500 730 32% - 4 4 0% 15% 158 572 730 October 2017 117 - 112 229 51% - 9 - 0% 93 136 229 December 2017 - 104 104 0% - 8 0% - 0% - 104 104 December 2017 - 104 104 0% - 9 - 0% 18 2 20 December 2017 - 104 104 0% - 9 - 0% - 104 104															7%
February 2017 1,417 295 2,152 3,864 44% 474 467 941 50% 24% 322 3,542 3,864 March 2017 2,142 426 3,898 6,266 41% 353 992 1,345 26% 21% 427 5,839 6,266 April 2017 2,007 120 3,516 5,643 38% 295 623 918 32% 16% 393 5,250 5,643 May 2017 1,003 - 1,586 2,589 39% 96 244 340 28% 13% 375 2,214 2,589 June 2017 1,506 732 1,914 4,206 54% 288 335 623 46% 15% 428 3,779 4,206 July 2017 1,070 336 1,158 2,564 55% 96 64 160 60% 6% 283 2,281 2,564 August 2017 630 <t< td=""><td></td><td></td><td></td><td></td><td></td><td></td><td></td><td></td><td></td><td></td><td></td><td></td><td></td><td></td><td>7%</td></t<>															7%
March 2017 2_142 426 3,998 6_266 41% 353 992 1,345 26% 21% 427 5_839 6_266 Apri 2017 2_007 120 3_516 5_643 38% 295 623 918 32% 16% 393 5_250 5_643 May 2017 1,003 - 1,586 2,589 39% 96 244 340 28% 13% 375 2_214 2_589 June 2017 1,560 732 1,914 4,206 54% 288 335 623 46% 11% 428 3,779 4_206 July 2017 1,070 336 1,158 2,564 55% 96 64 160 60% 6% 283 2,281 2,564 August 2017 630 - 643 1,273 49% - 8 8 0% 1% 395 878 1,273 September 2017 320 -															10%
April 2017 2_007 120 3_516 5_643 38% 295 623 918 32% 16% 393 5_250 5_643 May 2017 1,003 - 1,586 2,589 39% 96 244 340 28% 13% 375 2,214 2,589 July 2017 1,560 732 1,914 4,206 54% 288 335 623 46% 15% 428 3,779 4,206 July 2017 1,070 336 1,158 2,564 55% 96 64 160 60% 6% 283 2,281 2,564 August 2017 630 - 643 1,273 49% - 8 8 0% 1% 395 878 1,273 September 2017 230 - 500 730 32% - 4 4 0% 1% 158 572 730 October 2017 117 - 112															8%
May 2017 1,003 - 1,586 2,589 39% 96 244 340 28% 13% 375 2,214 2,589 June 2017 1,560 732 1,914 4,206 54% 288 335 623 46% 15% 428 3,779 4,206 July 2017 1,070 336 1,158 2,564 55% 96 64 160 60% 6% 283 2,281 2,564 August 2017 630 - 643 1,273 49% - 8 8 0% 1% 395 878 1,273 September 2017 230 - 500 730 32% - 4 4 0% 1% 158 572 730 October 2017 117 - 112 229 51% - - - 0% 93 136 229 December 2017 - - 104 104 0%															7%
June 2017 1,560 732 1,914 4,206 54% 288 335 623 46% 15% 428 3,779 4,206 July 2017 1,070 336 1,158 2,564 55% 96 64 160 60% 6% 283 2,281 2,564 August 2017 630 - 643 1,273 49% - 8 8 0% 1% 395 878 1,273 September 2017 230 - 500 730 32% - 4 4 0% 1% 158 572 730 October 2017 117 - 112 229 51% - - 0% 93 136 229 November 2017 18 - 2 20 92% 9 - 9 - 0% - 104 104 December 2017 - - 104 104 0% - -															7%
July 2017 1,070 336 1,158 2,564 55% 96 64 160 60% 6% 283 2,281 2,564 August 2017 630 - 643 1,273 49% - 8 8 0% 1% 395 878 1,273 September 2017 230 - 500 730 32% - 4 4 0% 1% 158 572 730 October 2017 117 - 112 229 51% - - 0% 93 136 229 November 2017 18 - 2 2 20 92% 9 - 9 - 0% - 104 104 December 2017 - - 104 104 0% - - 0% - 104 104															14%
August 2017 630 - 643 1,273 49% - 8 8 0% 1% 395 878 1,273 September 2017 230 - 500 730 32% - 4 4 0% 1% 158 572 730 October 2017 117 - 112 229 51% - - 0% 93 136 229 November 2017 18 - 2 20 92% 9 - 9 - 0% 18 2 20 December 2017 - 104 104 0% - - 0% - 104 104															10%
September 2017 230 - 500 730 32% - 4 4 0% 1% 158 572 730 October 2017 117 - 112 229 51% - - 0% 93 136 229 November 2017 18 - 2 20 92% 9 - 9 - 0% 18 2 20 December 2017 - - 104 104 0% - - 0% - 104 104							96								11%
October 2017 117 - 112 229 51% - - 0% 93 136 229 November 2017 18 - 2 20 92% 9 - 9 - 0% 18 2 20 December 2017 - - 104 104 0% - - 0% - 104 104			-				-								31%
November 2017 18 - 2 20 92% 9 - 9 - 0% 18 2 20 December 2017 - 104 104 0% - 0% - 0% - 104 104							-	4	4	0%					22%
December 2017 - 104 104 0% - 0% - 104 104										-					40%
								-	9	-					92%
TO DATE 50 503 23 235 464 624 245 440 2307 23 626 23 244 44 660 5007 4007 20 245 240 245 240	December 2017	-	-	104	104	0%	-			-	0%	-	104	104	0%
TO DATE 58,502 22,325 164,621 245,449 33% 22,626 22,244 44,869 50% 18% 30,249 215,200 245,449	TO DATE	58,502	22,325	164,621	245,449	33%	22,626	22,244	44,869	50%	18%	30,249	215,200	245,449	12%

Tex Control Prival Prisons

Tex 1 (2017) (2002) (2003) (2004) (20

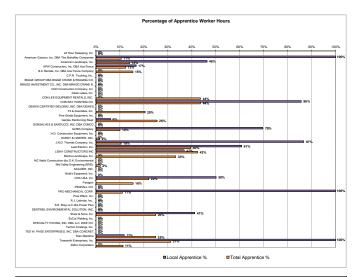
MACHADO LAKE ECOSYSTEM REHABILITATION

Contractor Summary for Local Residents - Adjusted (June 2014 - December 2017)



CONTRACTOR		но	IDE		# OF WORKERS				
CONTRACTOR	Local	Non-Local	Total	Local %	Local	Non-Local	Local %		
24 Hour Sweeping, Inc.	32	46	77	41%	1	2	3	33%	
American Caisson, Inc. DBA The Mahaf	1,059	3,043	4,102	26%	8	14	22	36%	
American Landscape, Inc.	19,699	27,432	47,131	42%	54	49	103	52%	
APW Construction, Inc. DBA Ace Fence	898	1,738	2,636	34%	12	40	52	23%	
B.C Rentals, Inc. DBA Ace Fence Comp	0	272	272	0%	0	18	18	0%	
C.P.R. Trucking, Inc.	0				0				
BIGGE GROUP DBA BIGGE CRANE &	0	105	105	0%	0	6	6	0%	
BRAGG INVESTMENT CO., INC. DBA	0	15	15	0%	0	2	2	0%	
CGO Construction Company, Inc.	0	668	668	0%	0	5	5	0%	
Clean Lakes, Inc.	0	52	52	0%	0	4	4	0%	
CON-LEE EQUIPMENT RENTALS, INC	0	1,009	1,009	0%	0	7	7	0%	
COR-RAY PAINTING CO.	116	72	188	62%	3	2	5	60%	
22	.10	12	.00	GZ 76	J		,	3070	
DEAN'S CERTIFIED WELDING, INC. DI	0	12	12	0%	0	2	2	0%	
F3 & Assiciates, Inc.	0	2,103	2,103	0%	0	8	8	0%	
Fine Grade Equipment, Inc.	0	112	112	0%	0	1	1	0%	
Gerdau Reinforcing Steel	595	3,266	3,861	15%	10	39	49	20%	
GONSALVES & SANTUCCI, INC. DBA	0	294	294	27%	0	12	12	23%	
Griffith Company	816	5,788	6,604	12%	15	74	89	17%	
H.D. Construction Equipment, Inc.	0	251	251	0%	0	10	10	0%	
HARDY & HARPER, INC.	34	1,236	1,270	27%	1	39	40	0%	
J.N.D. Thomas Company, Inc.	17,600	14,385	31,985	55%	15	20	35	43%	
Leed Electric, Inc.	2,570	7,107	9,677	27%	5	21	26	19%	
LISKA CONSTRUCTORS INC	56	302	358	27%	1	3	4	14%	
Marina Landscape, Inc.	32	64	96	33%	1	2	3	33%	
MC Nabb Construction dbc D.K. Enviror	0	882	882	0%	0	2	2	0%	
Mid Valley Engineering (MVE)	61	823	884	7%	1	5	6	17%	
MULDER, INC.	0	14	14	27%	0	1	1	17%	
NOLD'S EQUIPMENT, INC.	0	28	28	27%		2	2		
OHL USA, Inc.	29,893	68,893	98,786	30%	34	165	199	17%	
PARAGON	399	2,196	2,595	15%	2	8	10	20%	
PENHALL COMPANY	9	37	46	27%		5	6		
PRO MECHANICAL CORP.	59	474	533	27%	1	3	4	18%	
Pure Effect, Inc.	0	1,542	1,542	0%	0	12	12	0%	
R.J. Lalonde, Inc.	0	5,586	5,586	0%	0	17	17	0%	
S.R. Bray LLC dba Power Plus	81	31	111	72%	4	4	8	50%	
SENTINEL ENVIRONMENTAL SOLUTION	12	6	18	27%	2	1	3	67%	
Shaw & Sons, Inc.	588	3,705	4,292	14%	5	44	49	10%	
SOCAL WELDING INC	16	516	532	3%	1	4	5	20%	
SPECIALTY PAVING, INC. DBA A.C. DI	0	48	48	0%	0	6	6	0%	
Techno Coatings, Inc.	37	287	324	11%	1	7	8	13%	
TED W. PAGE ENTERPRISES, INC. DE	5	40	44	27%	1	5	6	17%	
Titan Maritime	4,985	6,631	11,616	43%	9	23	32	28%	
Treesmith Enterprises, Inc.	1,172	2,435	3,607	32%	2	10	12	17%	
Zefiro Corporation	8	1,081	1,089	1%	1	12	13	8%	
TOTALS	80,828	164,621	245,449	33%	190	716	907	21%	

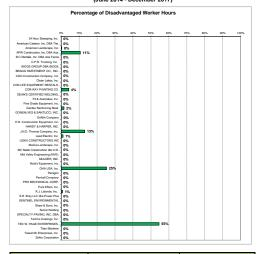
MACHADO LAKE ECOSYSTEM REHABILITATION Contractor Summary for Apprentices-Adjusted (June 2014 - December 2017)



CONTRACTOR			но	URS		# OF WORKERS						
	Local Apprentice	Non-Local Accounting	Total Apprentice	Total Hours	Local Apprentice	Total Apprentice %	Local Apprentice	Non-Local Acceptation	Total Apprentice	Total Workers	Local Apprendice	Total Apprentice to
24 Hour Sweeping, Inc.	0	0	0	77		0%	0	0	0	3		0%
American Caisson, Inc. DBA The Mahaffey C	435	0	435	4,102	100%	11%	2	0	2	22	100%	9%
	3.063	3.547	6.610			14%	11	7	18	103		
American Landscape, Inc.	3.063	3.54/	6.610	47.131	46%	14%	- 11		18	103	61%	17%
APW Construction, Inc. DBA Ace Fence	55	272	326	2,636	17%	12%	- 1	- 11	12	52	8%	23%
B.C Rentals, Inc. DBA Ace Fence Company	0	42	42	272	0%	15%	0	4	4	18	0%	22%
C.P.R. Trucking, Inc.	0	0	0				0	0	0			
BIGGE GROUP DBA BIGGE CRANE & RIG	0	0	o	105		0%	0	0		6		0%
BRAGG INVESTMENT CO., INC., DBA BRAI	0	0	0	15		0%	0	0	0	2		0%
CGO Construction Company, Inc.		0	0	668		0%	0	0		5		0%
Clean Lakes. Inc.	0	0	0	52		0%	0	0		4		0%
CON-LEE EQUIPMENT RENTALS, INC.	0	441	441	1,009	0%	44%	0	1	1	7	0%	14%
COR-RAY PAINTING CO.	48	8	56	188	86%	44%		- 1	3			
DEAN'S CERTIFIED WELDING, INC. DBA D	0	0	0	12		0%	0	0	0	2		0%
F3 & Assiciates, Inc.	0	431	431	2.103	0%	20%	0	3	3	8	0%	38%
Fine Grade Equipment, Inc.	0	0	0	112		0%	0	0	0	1		0%
Gerdau Reinforcing Steel	60	925	985	3.861	6%	26%	4	20	24	49	17%	49%
GONSALVES & SANTUCCI, INC. DBA CON	0	0	0	294		0%	0	0	0	12		0%
Griffith Company	462	201	663	6,604	70%	10%	4	6	10	89	40%	11%
H.D. Construction Equipment, Inc.	0	0	0	251		0%	0	0	0	10		0%
HARDY & HARPER, INC.	0	20	20	1.270	0%	2%	0	2	2	40	0%	5%
		444	3.358			10%	_		10		50%	29%
J.N.D. Thomas Company, Inc.	2,914	1,500		31,985	87%		5	5	9	35		
Leed Electric, Inc. LISKA CONSTRUCTORS INC	2.326	1.500	3.826 152	9.677 358	61% 37%	40% 42%	1	5	2	26 4	44% 50%	35%
		32					0	1	1	3		33%
Marina Landscape. Inc.	0		32	96	0%	33%					0%	
MC Nabb Construction dbc D.K. Environment	0	0	0	882		0%	0	0	0	2		0%
Mid Valley Engineering (MVE)	0	16	16	884	0%	2%	0	1	1	- 6	0%	17%
MULDER, INC.	0	0	0	14		0%	0	0	0	1		0%
Nold's Equipment, Inc.	0	0	0	28		0%	0	0	0	2		0%
OHA USA, Inc.	10.943	10.857	21.800	98,786	50%	22%	15	26	41	199	37%	21%
Paragon	297	106	403	2.595		16%	1	2	3	10		0%
PENHALL CO.	. 0	0	0	46		0%	0	0	0	- 6		0%
PRO MECHANICAL CORP.	59	0	59	533	100%	11%	- 1	0	1	4	100%	25%
Pure Effect, Inc.	0	0	0	1,542	-	0%	0	0	0	12	-	0%
R.J. Lalonde, Inc.	0	0	0	5,586		0%	0	0	0	17		0%
S.R. Bray LLC dba Power Plus	0	0	0	111	-	0%	0	0	0		-	0%
SENTINEL ENVIRONMENTAL SOLUTION.	0	0	0	18		0%	0	0	0	3		0%
Shaw & Sons, Inc.	442	630	1.072	4.292	41%	25%	2		7	49	29%	14%
SoCal Welding, Inc.	0	0	0	532		0%	0	0	0	5		0%
SPECIALTY PAVING, INC. DBA A.C. DIKE O	0	0	0	48		0%	0	0	0	- 6		0%
Techno Coatings, Inc.	0	0	0	324		0%	0	0	0	8		0%
TED W. PAGE ENTERPRISES, INC. DBA C		0	0	44		0%	0	0		- 6		0%
Titan Maritime	343	2,555	2,898	11,616	12%	25%	3	8	11	32	27%	34%
Treesmith Enterprises, Inc.	1.124	0	1.124	3.607	100%	31%	- 1	0	1	12	100%	8%
Zefiro Corporation	0	123	123	1.089	0%	11%	1	1	1	13	100%	8%
TOTALS	22,626	22,244	44,869	245,449	50%	18%	56	110	167	902	34%	19%

Local Apprentice: Work hours performed by an apprentice who is indentured in a bona fide Labor/Management construction apprenticeship program, registered and approved by the State of California Department of Natushial Relations or Division of Apprenticeship Standards (DAS) and whose primary place of residence is within Tier 1 or 2 tip code areas.

MACHADO LAKE ECOSYSTEM REHABILITATION Contractor Summary for Disadvantaged Workers-Adjusted (June 2014 - December 2017)



American Cassoon, Inc. DBA The Mahla American Landscape, Inc. 1732 46969 47,131 0% 2 101 103 29 American Landscape, Inc. 1732 46969 47,131 0% 2 101 103 29 American Landscape, Inc. 1732 46969 47,131 0% 2 101 103 29 American Landscape, Inc. 1732 46969 47,131 0% 2 101 103 29 American Landscape, Inc. 1732 46969 47,131 0% 2 101 103 29 American Landscape, Inc. 180. R. Farthall, Inc. DBA Ane Fence Com 0 272 272 0% 0 18 18 19 0 180. R. Farthall, Inc. DBA Ane Fence Com 0 272 272 0% 0 18 18 19 0 180. R. Farthall, Inc. 180. RAGGINGTO. 0 105 105 0% 0 8 6 00 RAGGINGTO. 0 105 105 0% 0 8 6 00 RAGGINGTO. 0 105 105 0% 0 8 6 00 RAGGINGTO. 0 105 105 0% 0 2 2 2 09 Construction Company, Inc. 0 668 668 0% 0 5 5 09 Construction Company, Inc. 0 668 668 0% 0 5 5 09 Construction Company, Inc. 0 689 668 0% 0 5 5 09 Construction Company, Inc. 0 105 105 0% 0 4 4 4 09 COR-RAY PAINTING CO. 0 12 10 0% 0 4 4 09 COR-RAY PAINTING CO. 0 12 10 0% 0 2 2 00 REAGGINGTO. 0 1100 1509 1509 0% 0 7 7 00 REAGGINGTO. 0 12 10 0% 0 2 2 00 REAGGINGTO. 0 1100 1509 0% 0 7 7 00 REAGGINGTO. 0 1100 1509 0% 0 7 7 00 REAGGINGTO. 0 1100 1509 0% 0 7 7 00 REAGGINGTO. 0 1100 1509 0% 0 7 7 00 REAGGINGTO. 0 1100 1509 0% 0 7 7 00 REAGGINGTO. 0 12 10 0% 0 2 2 00 REAGGINGTO. 0 1100 1509 0% 0 7 7 00 REAGGINGTO. 0 1100 1509 0% 0 7 7 00 REAGGINGTO. 0 1100 1509 0% 0 7 7 00 REAGGINGTO. 0 1100 1509 0% 0 0 1 1 0 00 REAGGINGTO. 0 1100 1509 0% 0 0 0 1 1 0 00 REAGGINGTO. 0 1100 0 0 0 0 0 0 0 0 0 0 0 0 0 0 0 0	CONTRACTOR		HOL	JRS			# OF W	ORKERS	
American Cassoon, Inc. DBA The Mahla American Landscape, Inc. 1732 46969 47,131 0% 2 101 103 29 American Landscape, Inc. 1732 46969 47,131 0% 2 101 103 29 American Landscape, Inc. 1732 46969 47,131 0% 2 101 103 29 American Landscape, Inc. 1732 46969 47,131 0% 2 101 103 29 American Landscape, Inc. 1732 46969 47,131 0% 2 101 103 29 American Landscape, Inc. 180. R. Farthall, Inc. DBA Ane Fence Com 0 272 272 0% 0 18 18 19 0 180. R. Farthall, Inc. DBA Ane Fence Com 0 272 272 0% 0 18 18 19 0 180. R. Farthall, Inc. 180. RAGGINGTO. 0 105 105 0% 0 8 6 00 RAGGINGTO. 0 105 105 0% 0 8 6 00 RAGGINGTO. 0 105 105 0% 0 8 6 00 RAGGINGTO. 0 105 105 0% 0 2 2 2 09 Construction Company, Inc. 0 668 668 0% 0 5 5 09 Construction Company, Inc. 0 668 668 0% 0 5 5 09 Construction Company, Inc. 0 689 668 0% 0 5 5 09 Construction Company, Inc. 0 105 105 0% 0 4 4 4 09 COR-RAY PAINTING CO. 0 12 10 0% 0 4 4 09 COR-RAY PAINTING CO. 0 12 10 0% 0 2 2 00 REAGGINGTO. 0 1100 1509 1509 0% 0 7 7 00 REAGGINGTO. 0 12 10 0% 0 2 2 00 REAGGINGTO. 0 1100 1509 0% 0 7 7 00 REAGGINGTO. 0 1100 1509 0% 0 7 7 00 REAGGINGTO. 0 1100 1509 0% 0 7 7 00 REAGGINGTO. 0 1100 1509 0% 0 7 7 00 REAGGINGTO. 0 1100 1509 0% 0 7 7 00 REAGGINGTO. 0 12 10 0% 0 2 2 00 REAGGINGTO. 0 1100 1509 0% 0 7 7 00 REAGGINGTO. 0 1100 1509 0% 0 7 7 00 REAGGINGTO. 0 1100 1509 0% 0 7 7 00 REAGGINGTO. 0 1100 1509 0% 0 0 1 1 0 00 REAGGINGTO. 0 1100 1509 0% 0 0 0 1 1 0 00 REAGGINGTO. 0 1100 0 0 0 0 0 0 0 0 0 0 0 0 0 0 0 0		Disadvantsond	Non-Target	Total	Disadvantaged %	Disadvartaced	Non-Target	Total	Okadyantaged %
American Landscape, Inc. 172	24 Hour Sweeping, Inc.	0	77	77	0%	0	3	3	0%
APM Construction, Inc. DBA Ace Fence 281 2,385 2,288 111% 6 48 55 122 ACE PART STATES AND ACCEPT AND ACC	American Caisson, Inc. DBA The Maha	398	3,704	4,102	0%	2	20	22	9%
BL REMORIA, Inc. DBA And FRONCOCKI C PR. TRUCKING, Inc. 0 CPR. TRUCKING, INC. 1 CPR. TRUC	American Landscape, Inc.	173	46,958	47,131	0%	2	101	103	2%
C.P.R. TUCKING, Inc. BORGE GROUP DEB RIGGE CRANE B RIGGING CO. B RIGGING CO. DE DEB RAGGE INC.DEBA. D 155 155 095 0 0 6 0 0 0 0 0 0 0 0 0 0 0 0 0 0 0 0	APW Construction. Inc. DBA Ace Fence	281	2,355	2,636	11%	6	46	52	12%
BIGGIS GROUP DEA BIGGIC ERANE 8 RIGGISHIG CO. 8 RIAGGIS MINESTMENT CO., INC. DEA 0 165 155 0% 0 2 2 2 09 CREAD SINUSSIMENT CO., INC. DEA 0 165 155 0% 0 2 2 2 09 CREAD SINUSSIMENT CO., INC. DEA 0 105 155 0% 0 4 4 4 09 CREAD SINUSSIMENT CO., INC. DEA CREAD SINUSSIMENT CO., INC. DEA CONTROL SINUSSIMENT CO., INC. DEA 1 10 1 2 0% 0 2 2 2 09 COR. RAY PAINTING CO. 8 180 188 4% 1 4 5 20 COR. RAY PAINTING CO. DEANS CERTIFIED WILLDING, INC. DEA 1 10 0 0 2 2 0 09 Fine Grade Equipment, Inc. 0 2.103 2.103 2.103 CORANS CERTIFIED WILLDING, INC. DEA 6 6.668 6.6694 0% 0 12 1 09 CONSALVE S. SANTUCCI, INC. DEA 6 6.668 6.6694 0% 0 12 1 09 HD. CONSTRUCTOR SINUS 1 1 4 49 22 CONSALVE S. SANTUCCI, INC. DEA 6 6.668 6.6694 0% 0 12 1 09 HD. CONSTRUCTOR SINUS 1 1 0 0 0 0 0 0 0 0 0 0 0 0 0 0 0 0 0	B.C Rentals, Inc. DBA Ace Fence Com	0	272	272	0%	0	18	18	0%
8 RIGGING CO. 0 105 105 0% 0 6 6 0 COCO-STRINGTIN CO., INC., DBA 0 15 15 15 0% 0 2 2 2 0 0 0 6 6 6 COCO-STRINGTIN CO., INC., DBA 0 15 15 15 0% 0 0 5 5 0 COCO-STRINGTIN COMPANY, INC. 0 52 2 52 52 0% 0 0 4 4 4 0 COCO-STRINGTIN COMPANY, INC. 0 1,000 1,000 0% 0 7 7 7 0 COCO-STRINGTIN COMPANY, INC. 0 1,000 1,000 0% 0 7 7 7 0 COCO-STRINGTIN COMPANY, INC. 0 12 12 12 0% 0 2 2 2 0 10 0 0 0 0 0 0 0 0 0 0 0 0 0 0 0 0 0		0				0			
COC CONSTRUCTION COmpany, Inc. 0 568 668 079 0 5 5 5 070 CONNESS CONTRUCTION STATES, INC. 0 52 2 52 52 52 79 0 0 4 4 4 0 0 0 0 0 0 0 0 0 0 0 0 0 0		0	105	105	0%	0	6	6	0%
Cena Lakes, Inc. CON-LEE EQUIPMENT RENTALS, INC O 1,009 1,009 0, 0 4 4 0 0 COR-RAY PANTING CO. e 169 188 44 1 4 6 2 COR-RAY PANTING CO. e 169 188 44 1 4 6 2 DEAN'S CERTIFIED WELDING, INC. I 6 169 188 44 1 4 6 22 OR FARE FOR CORNEL CO. I 12 12 12 0 1 1 1 1 1 1 1 1 1 1 1 1 1 1	BRAGG INVESTMENT CO., INC. DBA	0	15	15	0%	0	2	2	0%
CON-LEE COLLIFICATION CO. 0 1,009 1,009 0% 0 7 7 0 00 CORR AV PAINTING CO. 0 180 188 4% 1 1 4 6 200 CORR AV PAINTING CO. 0 120 188 4% 1 1 4 6 200 CORR AV PAINTING CO. 0 122 12 10% 0 0 2 2 2 00 CORR AV PAINTING CO. 0 122 12 12 0% 0 0 1 1 1 0 0 CORR AV PAINTING CO. 0 122 12 12 0% 0 0 1 1 1 0 0 CORR AV PAINTING CO. 0 120 12 112 112 0% 0 0 1 1 1 0 CORR AV PAINTING CO. 0 120 12 12 112 112 0% 0 0 1 1 1 0 CORR AV PAINTING CO. 0 120 12 12 112 112 112 112 112 112 112	CGO Construction Company, Inc.	0	668	668	0%	0	5	5	0%
COR PARY PAINTING CO. 8	Clean Lakes, Inc.	0	52	52	0%	0	4	4	0%
DEANS CERTIFIED WELDING, INC. I. 0 12 12 10 0% 0 2 2 2 00 0	CON-LEE EQUIPMENT RENTALS, INC	0	1,009	1,009	0%	0	7	7	0%
E à Associates. Inc. 0 2-103 2-200 0% 0 8 8 0 Constanciares. Inc. 0 12 12 112 112 112 112 112 112 112 113 112 114 0% 0 1 1 1 0 Condaires Reinfording Steel 61 3,800 3,881 2% 1 48 49 2.3 GORSALVES à SANTUCCI. INC. DRA 61 6,500 1,801 2% 1 1 88 89 13 11 0. Construction Steel 11 0. Construction Steel 12 0. Construction Steel 12 0. Construction Steel 13 0. Construction Steel 14 0. Construction Steel 15 0. Construction Steel 16 0. Construction Steel 17 0. Construction Steel 18 0. Construction S	COR-RAY PAINTING CO.	8	180	188	4%	- 1	4	5	20%
E à Associates. Inc. 0 2-103 2-200 0% 0 8 8 0 Constanciares. Inc. 0 12 12 112 112 112 112 112 112 112 113 112 114 0% 0 1 1 1 0 Condaires Reinfording Steel 61 3,800 3,881 2% 1 48 49 2.3 GORSALVES à SANTUCCI. INC. DRA 61 6,500 1,801 2% 1 1 88 89 13 11 0. Construction Steel 11 0. Construction Steel 12 0. Construction Steel 12 0. Construction Steel 13 0. Construction Steel 14 0. Construction Steel 15 0. Construction Steel 16 0. Construction Steel 17 0. Construction Steel 18 0. Construction S	DEALES SERVICES WEIGHTS INS I		40	40					
Fine Grade Regionent, Inc. 0 112 112 0% 0 1 1 1 0 0 Control Region Regi									
Gerdaus Reinforcing Steel 6 1 3.800 3.811 2% 1 48 49 21 60NSALVES & SANTUCCI, INC, DBA 0 284 294 0% 0 12 12 00 GIRTHOCOMPANIAL COLLING, DBA 0 284 294 0% 0 12 12 00 GIRTHOCOMPANIAL COLLING, DBA 0 284 294 0% 0 12 10 00 10 10 10 00 10 10 10 10 10 10 10									
GORBALVES & SANTUCCI. INC. DBA O Griffith Company O Griffith Company O Griffith Company O D D D D D D D D D D D D D D D D D D									
Gaffith Company AND. Construction Equipment, Inc. 0 251 251 251 09% 0 10 10 09 HARDY & HARPER, INC. 0 1270 1270 09% 0 40 40 40 09 HARDY & HARPER, INC. 1 1270 1270 19% 0 40 40 40 09 HARDY & HARPER, INC. 1 1270 1270 19% 0 40 40 40 09 HARDY & HARPER, INC. 1 1270 1270 19% 0 40 40 40 09 HARDY & HARPER, INC. 1 1270 1270 19% 0 40 40 40 09 HARDY & HARPER, INC. 1 1270 1270 19% 0 19% 0 40 40 40 09 HARDER, INC. 1 100 9 80 306 09% 0 4 4 4 09 HARDER, INC. 1 100 9 80 306 09% 0 4 4 4 09 HARDER, INC. 1 100 9 80 306 09% 0 4 4 4 09 HARDER, INC. 1 100 9 80 306 09% 0 4 4 4 09 HARDER, INC. 1 100 9 80 306 09% 0 0 4 4 4 09 HARDER, INC. 1 100 9 80 306 09% 0 0 4 4 4 09 HARDER, INC. 1 100 9 80 306 09% 0 0 4 4 09 HARDER, INC. 1 100 9 80 306 09% 0 0 4 4 09 HARDER, INC. 1 100 9 80 306 09% 0 0 2 2 2 09 HARDER, INC. 1 100 100 100 100 100 100 100 HARDER, INC. 1 100 100 100 100 100 100 HARDER, INC. 1 100 100 100 100 100 100 HARDER, INC. 1 100 100 100 100 100 100 HARDER, INC. 1 100 100 100 100 100 100 HARDER, INC. 1 100 100 100 100 100 100 100 HARDER, INC. 1 100 100 100 100 100 100 100 100 100									
H.D. Construction Equipment, Inc. 9									
HARDY & HARPER, INC. 0 1270 1270 0.5 0 40 40 40 0.1 JAI.D. Thomas Company, Inc. 4.191 27795 31.985 13.985 43.98 43 13 45 119 LISKA CONSTRUCTORS INC 0 388 388 098 0 4 4 4 09 MISSAC CONSTRUCTORS INC 0 388 388 098 0 4 4 4 09 MISSAC CONSTRUCTORS INC 0 388 388 098 0 4 4 4 09 MISSAC CONSTRUCTORS INC 0 3882 882 098 0 2 2 2 20 MISSAC CONSTRUCTORS INC 0 1882 882 098 0 2 2 2 20 MISSAC CONSTRUCTORS INC 0 1882 882 098 0 2 2 2 20 MISSAC CONSTRUCTORS INC 0 1882 882 098 0 2 2 2 20 MISSAC CONSTRUCTORS INC 0 1882 882 098 0 2 2 2 20 MISSAC CONSTRUCTORS INC 0 1882 882 098 0 2 2 2 20 MISSAC STATE OF THE									
JJAD. Thomas Company, Inc. 4,191									
Lead Electic Inc									
LISSA CONSTRUCTORS INC 0 368 398 0% 0 4 4 2 0 0 Marina Landscape, Inc. 0 96 99 9 9 9 0 0 3 3 9 0 0 0 Marina Landscape, Inc. 0 862 898 099 0 0 3 3 9 0 0 0 Marina Landscape, Inc. 0 1862 898 099 0 0 2 2 2 0 0 0 0 0 0 0 0 0 0 0 0 0									
Marina Landscape, Inc. 0 96 69 0% 0 3 3 0 Mol Nabb Construction dbc D.K. Enviso 0 882 882 9% 0 2 2 2 0 Md Valley Engineering (MVE) 0 884 884 0% 0 1 1 0 MULDER, INC. 0 14 14 0% 0 1 1 0 MGS Equipment, Inc. 0 28 28 20 0% 0 1 1 0 OHA USA, Inc. 2486 73.821 98.786 25% 13 166 199 79 Parason 0 2.955 2.955 0 0 10 19 79 Parason 0 2.955 2.955 0 0 16 6 0 Parason 0 2.955 2.955 2.955 0 0 16 6 0 6 6 0 9<	·								8%
M. Nable Construction due D. M. Enviso M. Valley Engineering (MVE) 0 884 884 984 09 0 0 0 0 0 0 0 0 0 0 0 0 0 0 0 0 0 0									
Med Valley Engineering (MVE) 0 884 884 0% 0 6 6 0 0 MLDER, INC. 0 14 14 0% 0 1 1 1 00 MLDER, INC. 0 28 28 28 0% 0 2 2 2 0 0 0 MLDER, INC. 0 28 28 28 0% 0 2 2 2 0 0 0 MLDER, INC. 0 28 28 28 0 0 0 0 2 25 2 0 0 0 1 1 0 0 0 0 0 0 0 0 0 0 0 0 0 0									
MALDER, INC. 0 14 14 0% 0 1 1 0 0 MAD SERVICE STATE S								_	0%
Nedd's Equipment, Inc. 0 28 62 8 0% 0 2 2 2 07 ONA LISSA, Inc. 24 866 7 3 821 96.7786 25% 13 1 58 92 79 Pentanci Company 0 2 966 2 2865 25% 13 1 58 92 79 Pentanci Company 0 46 66 0% 0 6 6 07 Pentanci Company 0 46 66 0% 0 6 6 07 Pentanci Company 0 48 66 0% 0 6 6 07 Pentanci Company 0 5 26 0 5 2 5 5 5 5 5 5 5 5 5 5 5 5 5 5 5 5 5									
ORALUSA, Inc. 24486 73.821 98.78 25% 13 188 199 73 Parison 0 0 2.595 2.595 0% 0 10 10 0 0 Parison 0 0 2.595 2.595 0% 0 10 10 0 0 PRO NECHANICAL CORP. 0 48 88 0% 0 6 6 6 0 PRO NECHANICAL CORP. 0 1542 1.542 0% 0 12 12 0 PRO NECHANICAL CORP. 0 1542 1.542 0% 0 12 12 0 PRO NECHANICAL CORP. 0 1542 1.542 0% 0 12 12 0 PRO NECHANICAL CORP. 0 1542 1.542 0% 0 12 12 0 PRO NECHANICAL CORP. 0 1542 1.542 0% 0 12 12 0 PRO NECHANICAL CORP. 0 1542 1.542 0% 0 12 12 0 PRO NECHANICAL CORP. 0 1542 1.542 0% 0 13 13 0 PRO NECHANICAL CORP. 0 1542 1.542 0% 0 13 13 10 0 PRO NECHANICAL CORP. 0 1542 1.542 0% 0 13 13 10 0 PRO NECHANICAL CORP. 0 1542 1.542 0% 0 15 5 0 PRO NECHANICAL CORP. 0 1542 1.542 0% 0 15 5 0 PRO NECHANICAL CORP. 0 1542 1.542 0% 0 15 5 0 PRO NECHANICAL CORP. 0 1542 1.542 0% 0 15 5 0 PRO NECHANICAL CORP. 0 1544 1.542 0% 0 18 0 0 PRO NECHANICAL CORP. 0 1544 1.544 0% 0 18 0 0 PRO NECHANICAL CORP. 0 1544 1.544 0% 0 18 0 0 PRO NECHANICAL CORP. 0 1544 1.544 0% 0 18 0 0 PRO NECHANICAL CORP. 0 1544 1.544 0% 0 18 0 0 PRO NECHANICAL CORP. 0 1544 1.544 0% 0 18 0 0 PRO NECHANICAL CORP. 0 1545 0 0 1 1 1 1 1 1 1 1 1 1 1 1 1 1 1 1 1									
Paragnon 0 2.595 2.595 0% 0 10 10 0 0 Penhall Company 0 46 86 0% 0 6 6 0 0 0 0 0 0 0 0 0 0 0 0 0 0 0								_	0%
Penhalic Company 0									7%
PRO MECHANICAL CORP. 0 533 553 0% 0 4 4 0 0 Pare Effect, Inc. 0 0 1,542 1,542 0% 0 12 12 09 R. Lalconde, Inc. 24 5,544 5,586 1% 1 16 17 6 6 S.R. Brisy LLG dba Power Plus 0 111 111 0% 0 8 8 0 0 S.R. Brisy LLG dba Power Plus 0 111 111 0% 0 8 8 0 0 S.R. Brisy LLG dba Power Plus 0 111 111 0% 0 0 8 8 0 0 S.R. Brisy LLG dba Power Plus 0 111 111 0% 0 0 8 8 0 0 S.R. Brisy LLG dba Power Plus 0 111 111 0% 0 0 8 8 0 0 S.R. Brisy LLG dba Power Plus 0 111 111 0% 0 0 8 8 0 0 S.R. Brisy LLG dba Power Plus 0 111 111 0% 0 0 8 8 0 0 S.R. Brisy LLG dba Power Plus 0 1 11 11 0% 0 0 8 8 0 0 S.R. Brisy LLG dba Power Plus 0 1 11 0 S.R. Brisy LLG dba Power Plus 0 1 11 0 S.R. Brisy LLG dba Power Plus 0 1 11 0 S.R. Brisy LLG dba Power Plus 0 1 11 0 S.R. Brisy LLG dba Power Plus 0 1 S.R. Brisk LLG dba Power									
Pare Effect, Inc. 0 1,542 1,542 0% 0 12 12 00 R. J. Lalonde, Inc. 2 2 6,544 5,586 1% 1 16 17 6 6 S.R. Bray LLG Da Power Plus 0 111 111 0% 0 8 8 0 0 SENTINEL ENVIRONMENTAL SOLUTI 0 18 18 0% 0 3 3 0 0 SENTINEL ENVIRONMENTAL SOLUTI 0 18 18 0% 0 4 3 0 0 SECRIT SOLUTI 0 18 0 0 0 0 0 0 0 0 0 0 0 0 0 0 0 0 0									
R. J. Lalonde, Inc. 42 6.544 5.586 1% 1 16 17 0 93 S.R. Bray LLG dea Power Plus 5 111 11 0% 0 8 8 0 01 S.R. Bray LLG dea Power Plus 5 111 11 0% 0 8 8 0 01 S.R. Bray LLG dea Power Plus 5 111 10 0% 0 8 8 0 01 S.R. Bray LLG dea Power Plus 5 111 11 0% 0 0 8 8 0 01 S.R. Bray LLG dea Power Plus 5 111 11 0% 0 0 8 8 0 01 S.R. Bray LLG dea Power Plus 5 111 11 0% 0 0 8 8 0 01 S.R. Bray LLG dea Power Plus 5 111 11 0% 0 0 8 8 0 01 S.R. Bray LLG dea Power Plus 5 11 11 0% 0 0 0 0 0 0 01 S.R. Bray LLG dea Power Plus 5 11 0% 0 0 0 0 0 01 Tachno Coalings. Inc. 1 0 11,616 11,616 0% 0 0 12 12 001 Tiesenini Enterprises. Inc. 0 0 1,616 10,616 0% 0 12 12 001 Tiesenini Enterprises. Inc. 0 0 1,616 10,616 0% 0 12 12 001 Teleschin Enterprises. Inc. 0 0 1,616 10,616 0% 0 12 12 001						_	_		0%
S.R. Erser, LLC Caba Posser Plas SENTINEL ENVIRONMENTAL SOLUTI Shew & Score, Inc. 0 4292 4,292 0% 0 49 49 09 SCoCal Wadding SCOCAL Wadding SECHALTY PANING, INC. DBA A.C., D 1 64 48 48 40 0 0 5 5 6 07 Techno Costings, Inc. 0 324 324 0% 0 8 8 8 00 Techno Costings, Inc. 1 7 16 16 16 16 0% 0 0 1 1 5 1 1 1 1 1 1 1 1 1 1 1 1 1 1 1									
SENTINEL EN/IRONMENTAL SOLUTI 0 18 18 0% 0 3 2 0.05									6%
Shaw & Sons. Inc. 0 4,282 4,282 0% 0 49 49 0 SoCal Weiding 0 532 532 0% 0 5 5 0 SPECIALTY PAING, INC, DBA A.C. D 0 48 48 0% 0 6 6 0 Tachno Coatings, Inc. 0 324 324 0% 0 8 8 0 TDW. PAGE ENTERPRISES, INC, D 24 20 44 55% 1 5 6 17% Time Martinne 0 11,616 11,616 0% 0 32 32 20 Treesmit Enterprises, Inc. 0 3,607 3,607 0% 0 12 12 0 Zelfor Cooppraction 0 10,808 1,089 0% 0 13 13 0			111						0%
SoCal Welding 0 532 532 0% 0 5 5 0? SPECIALTY PAVING, INC. DBA A.C. D 0 48 48 0% 0 6 6 0.7 Techno Costings, Inc. 0 324 324 0% 0 8 8 0.7 Tan Markine 0 11,616 11,616 0% 0 32 32 0.7 Tiseesmith Enterprises, Inc. 0 3,607 0% 0 12 12 0.2 Zelfor Coopporation 0 1,089 0% 0 13 13 0									0%
SPECIALTY PAVING, INC. DBA A.C. D 0 46 48 0% 0 6 6 0° Tachno Coatings, Inc. 0 324 324 0% 0 8 8 0° TED W. PAGE ENTERPRISES, INC. D 24 20 44 56% 1 5 6 17° Trans Markime 0 11,616 11,616 0% 0 32 32 0° Tiesesmit Enterprises, Inc. 0 3,607 3,607 0% 0 12 12 0° Zelfor Cooppraction 0 1,689 1,689 0% 0 13 13 0°									0%
Tachno Costings, Inc. 0 324 324 0% 0 8 e 01 ED W. PAGE ENTERPRISES, INC. D 24 20 44 56% 1 5 6 177 Tann Martime 0 11:616 11:616 0% 0 32 32 00 Thesenink Enterprises, Inc. 0 3.607 3.607 0% 0 12 12 00 Georgic Copporation 0 1.089 1.089 0% 0 13 13 30	SoCal Welding	0	532	532	0%	0	5	5	0%
TED W. PAGE ENTERPRISES, INC. D 24 20 44 55% 1 5 6 179 Tran Martine 0 11,616 11,616 0% 0 32 32 09 Traesmith Enterprises, Inc. 0 3,607 0% 0 12 12 09 Zefro Copporation 0 1,089 1,089 0% 0 13 13 09	SPECIALTY PAVING. INC. DBA A.C. D	0	48	48	0%	0	6	6	0%
Titan Markime 0 11.816 11.616 0% 0 32 32 05 Treesmilk Enterprises. Inc. 0 3.807 3.607 0% 0 12 12 09 Selfro Carporation 0 1.089 1.089 0% 0 13 31 30	Techno Coatings, Inc.	0	324	324	0%	0	8	8	0%
Treesmith Enterprises. Inc. 0 3.607 3.607 0% 0 12 12 10 Zelliro Corporation 0 1.089 1.089 0% 0 13 13 01	TED W. PAGE ENTERPRISES, INC. D	24	20	44	55%	1	5	6	17%
Zefiro Corporation 0 1,089 1,089 0% 0 13 13 0%	Titan Maritime	0	11,616	11,616	0%	0	32	32	0%
	Treesmith Enterprises, Inc.	0	3.607	3.607	0%	0	12	12	0%
TOTALS 30,249 215,200 245,449 12% 34 873 907 49	Zefiro Corporation	0	1,089	1,089	0%	0	13	13	0%
	TOTALS	30,249	215,200	245,449	12%	34	873	907	4%

Disadvantaged: Work hours performed by any individual whose primary place of residence is within the City of Los Angeles and whe prior to commencing work on a Covered Project, has been certified by the Jobs Coordinator as either:

(a) naving a nousenoid income or less man buts or me virea wedan income (wwi), or (b) faces at least one of the following barriers to employment: being homeless, receiving public assistance, tacking a GED or high school diploma, having a history of involvement with the fusice system, being a single parent, or suffering from chronic unemployment or undetemployment.

a history of involvement with