BUREAU OF CONTRACT ADMINISTRATION

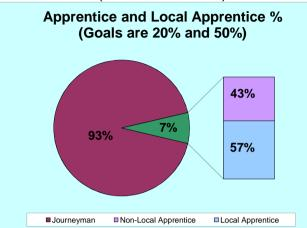
DEPARTMENT OF PUBLIC WORKS, PUBLIC INFRASTRUCTURE STABILIZATION POLICY

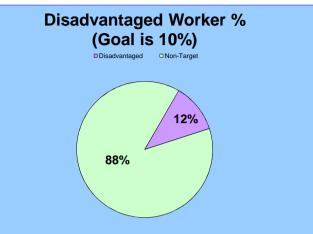
Hyperion Treatment Plant (HTP) 5 Mile Out Fall Re-ballasting

SUMMARY OF LOCAL HIRING @ 100% COMPLETION (Reporting Periods: 10%, 30%, 50%, 70%, 90%)

(MAY 2012 -- FEBRUARY 2013)







MONTH/YEAR		Local Hours					Apprentice Hours				Disadvantaged Hours			
	TIER 1	TIER 2	NON-LOCAL	TOTAL	LOCAL %	LOCAL APPRENTICE	NON-LOCAL APPRENTICE	TOTAL APPRENTICE	LOCAL APPRENTICE %	TOTAL APPRENTICE %	DISADVANTAGED	NON-TARGET	TOTAL	DISADVANTAGED %
MAY 2012	-	-	10	10	0%	-	-	-	0%	0%	-	10	10	0%
JUNE 2012	8	-	689	689	1%	-	41	41	0%	6%	12	678	689	2%
JULY 2012	-	-	2,992	2,992	0%	-	194	194	0%	6%	235	2,758	2,992	8%
AUGUST 2012	280	4	3,467	3,750	8%	77	80	157	49%	4%	308	3,442	3,750	8%
SEPTEMBER 2012	360	-	2,828	3,188	11%	195	10	205	95%	6%	360	2,828	3,188	11%
OCTOBER 2012	355	-	2,114	2,469	14%	206	24	230	90%	9%	355	2,114	2,469	14%
NOVEMBER 2012	56	-	4	60	0%	12	-	12	0%	0%	56	4	60	0%
DECEMBER 2012	312	-	77	388	80%	95	1	96	99%	25%	312	77	388	80%
JANUARY 2013	-	-	431	431	0%	-	86	86	0%	20%	-	431	431	0%
FEBRUARY 2013	-	-	15	15	0%	-	5	5	0%	33%	-	15	15	0%
TO DATE	1,370	4	12,626	13,991	10%	585	440	1,025	57%	7%	1,636	12,355	13,991	12%

Data: Certified Payroll Reports

Local: Work hours performed by individuals whose primary residence is within Tier 1 or 2 zip code areas.

Tier 1: 90001, 90002, 90003, 90006, 90006, 90007, 90008, 90010, 90011, 90012, 90013, 90014, 90015, 90016, 90017, 90018, 90019, 90021, 90023, 90024, 90026, 90028, 90031, 90032, 90033, 90037, 90038, 90043, 90044, 90045, 90049, 90057, 90058, 90059, 90061, 90062, 90071, 90089, 90095, 90230, 90731, 90744, 90748, 90813, 91325, 91330, 91331, 91343, 91352, 91402

Tier 2: 90004, 90020, 90027, 90029, 90034, 90035, 90036, 90039, 90041, 90042, 90046, 90047, 90048, 90065, 90066, 90066, 90066, 90066, 90066, 90066, 90066, 90066, 90066, 90066, 90066, 90066, 90073, 90247, 90248, 90291, 90501, 90710, 91040, 91042, 91303, 91304, 91305, 91304, 91335, 91340, 91342, 91345, 91356, 91364, 91367, 91371, 91401, 91405, 91406, 91411, 91423, 91601, 91602, 91604, 91605, 91606, 91607

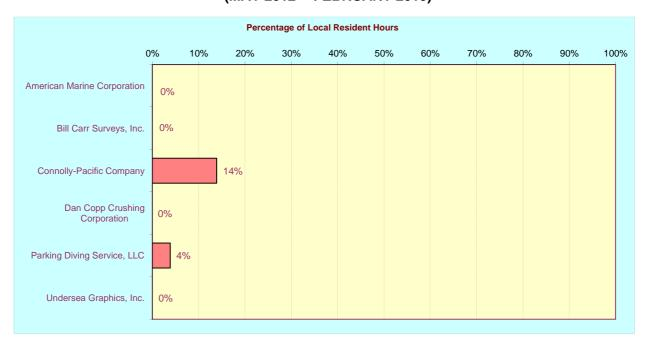
Disadvantaged: Work hours performed by any individual whose primary place of residence is within the City of Los Angeles and who prior to commencing work on a Covered Project, has been certified by the Jobs Coordinator as either:

(a) having a household income of less than 50% of the Area Median Income (AMI), or

(b) faces at least one of the following barriers to employment: being homeless, receiving public assistance, lacking a GED or high school diploma, having a history of involvement with the justice system, being a single parent, or suffering from chronic unemployment or underemployment

Local Apprentice: Work hours performed by an apprentice who is indentured in a bona fide Labor/Management construction apprenticeship program, registered and approved by the State of California Department of INdustrial Relations or Division of Apprenticeship Standards (DAS) and whose primary place of residence is within Tier 1 or 2 rip code areas.

Hyperion Treatment Plant (HTP) 5 Mile Out Fall Re-ballasting Contractor Summary for Local Residents (MAY 2012 -- FEBRUARY 2013)

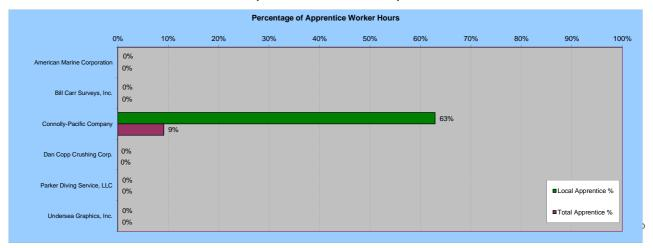


CONTRACTOR		НО	URS	# OF WORKERS				
	Local	Non-Local	Total	Local %	Local	Non-Local	Total	Local %
American Marine Corporation	-	120	120	0%	-	7	7	0%
Bill Carr Surveys, Inc.	-	4	4	0%	-	1	1	0%
Connolly-Pacific Company	1,370	8,493	9,863	14%	8	24	32	25%
Dan Copp Crushing Corporation	-	3,851	3,851	0%	-	9	9	0%
Parking Diving Service, LLC	4	87	91	4%	1	7	8	13%
Undersea Graphics, Inc.	-	63	63	0%	-	1	1	0%
TOTALS	1,374	12,618	13,991	10%	9	49	58	16%

Local: Work hours performed by individuals whose primary residence is within Tier 1 or 2 zip code areas.

Hyperion Treatment Plant (HTP) 5 Mile Out Fall Re-ballasting Contractor Summary for Apprentices

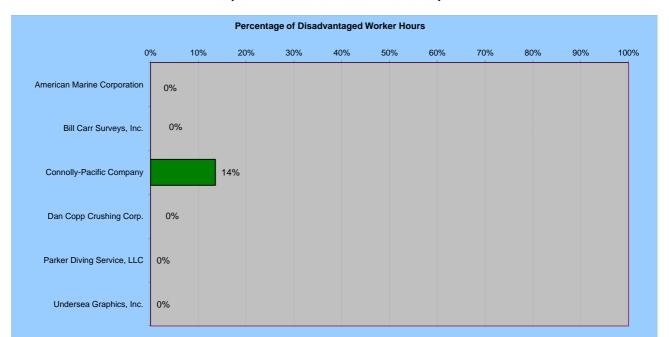
(MAY 2012 -- FEBRUARY 2013)



CONTRACTOR	HOURS							# OF WORKERS						
	Local Apprentice	Non-Local Apprentice	Total Apprentice	Total Hours	Local Apprentice %	Total Apprentice %	Local Apprentice	Non-Local Apprentice	Total Apprentice	Total Workers	Local Apprentice %	Total Apprentice %		
American Marine Corporation			_	120	0%	0%	-			7	0%	0%		
Bill Carr Surveys, Inc.	-	-	-	4	0%	0%	-	-	-	4	0%	0%		
Connolly-Pacific Company	585	408	993	9,863	63%	9%	2	3	5	32	50%	13%		
Dan Copp Crushing Corp.	-	24	24	3,851	0%	0%	-	1	1	9	0%	0%		
Parker Diving Service, LLC		8	8	91	0%	0%	-	1	1	8	0%	0%		
Undersea Graphics, Inc.	-	-		63	0%	0%	-	-	-	1	0%	0%		
TOTALS	585	440	1,025	13,991	57%	7%	2	5	7	61	29%	11%		

Local Apprentice: Work hours performed by an apprentice who is indentured in a bona fide Labor/Management construction apprenticeship program, registered and approved by the State of California Department of INdustrial Relations or Division of Apprenticeship Standards (DAS) and whose primary place of residence is within Tier 1 or 2 zip code areas.

Hyperion Treatment Plant (HTP) 5 Mile Out Fall Re-ballasting Contractor Summary for Disadvantaged Workers (MAY 2012 -- FEBRUARY 2013)



CONTRACTOR		HOU	JRS	# OF WORKERS				
	Disadvantaged	Non-Target	Total	Disadvantaged %	Disadvantaged	Non-Target	Total	Disadvantaged %
American Marine Corporation	-	120	120	0%	-	7	7	0%
Bill Carr Surveys, Inc.	-	4	4	0%	-	1	1	0%
Connolly-Pacific Company	1,636	8,227	9,863	14%	8	24	32	13%
Dan Copp Crushing Corp.	-	3,851	3,851	0%	-	9	9	0%
Parker Diving Service, LLC	-	91	91	0%	-	8	8	0%
Undersea Graphics, Inc.	-	63	63	0%	_	1	1	0%
TOTALS	1,636	12,355	13,991	12%	8	50	58	14%

Disadvantaged: Work hours performed by any individual whose primary place of residence is within the City of Los Angeles and who prior to commencing work on a Covered Project, has been certified by the Jobs Coordinator as either:

⁽a) having a household income of less than 50% of the Area Median Income (AMI), or

⁽b) faces at least one of the following barriers to employment: being homeless, receiving public assistance, lacking a GED or high school diploma, having a history of involvement with the justice system, being a single parent, or suffering from chronic unemployment or