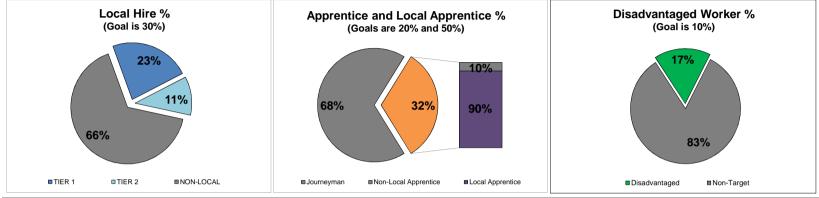
BUREAU OF CONTRACT ADMINISTRATION DEPARTMENT OF PUBLIC WORKS, PUBLIC INFRASTRUCTURE STABILIZATION POLICY CENTRAL OUTFALL SEWER (COS) REHABILITATION SLAUSON AVE TO VERNON AVE SZC12534 SUMMARY OF LOCAL HIRING @ 99% COMPLETION (Reporting Periods: 10%, 30%, 50%, 70%, 90%) (DEC 2014 – FEB 2016)



MONTH/YEAR		L	ocal Hours				Ар	Apprentice Hours				Disadvantaged Hours			
	TIER 1	TIER 2	NON-LOCAL	TOTAL	LOCAL %	LOCAL APPRENTICE	NON-LOCAL APPRENTICE	TOTAL APPRENTICE	LOCAL APPRENTICE %	TOTAL APPRENTICE %	DISADVANTAGE D	NON-TARGET	TOTAL	DISADVANTAGE D %	
December 2014	-	-	88	88	0%	-	-	-	-	0%	-	88	88	0%	
January 2015	-	57	436	493	12%	48	2	50	96%	10%	48	445	493	10%	
February 2015	49	184	766	998	23%	169	8	177	95%	18%	241	757	998	24%	
March 2015	91	155	990	1,236	20%	156	14	169	92%	14%	316	921	1,236	26%	
April 2015	349	178	1,065	1,591	33%	360	-	360	100%	23%	354	1,237	1,591	22%	
May 2015	333	159	846	1,338	37%	424	-	424	100%	32%	276	1,062	1,338	21%	
June 2015	373	272	1,123	1,768	36%	491	-	491	100%	28%	343	1,425	1,768	19%	
July 2015	688	219	1,139	2,046	44%	826	24	850	97%	42%	347	1,699	2,046	17%	
August 2015	618	147	1,327	2,092	37%	754	64	818	92%	39%	299	1,793	2,092	14%	
September 2015	460	185	1,204	1,849	35%	628	95	723	87%	39%	235	1,614	1,849	13%	
October 2015	513	218	1,164	1,894	39%	658	64	722	91%	38%	386	1,508	1,894	20%	
November 2015	377	138	755	1,270	41%	507	51	558	91%	44%	154	1,116	1,270	12%	
December 2015	311	57	973	1,341	27%	273	257	530	52%	39%	12	1,329	1,341	1%	
January 2016	4	28	97	129	25%	-	8	8	0%	6%	-	129	129	0%	
February 2016	-	-	8	8	0%	-	-	-	-	0%	-	8	8	0%	
TO DATE	4,165	1,996	11,979	18,139	34%	5,292	586	5,877	90%	32%	3,010	15,129	18,139	17%	

Data: Certified Payroll Reports

Local: Work hours performed by individuals whose primary residence is within Tier 1 or 2 zip code areas.

Tier 1: 90001, 90002, 90003, 90005, 90006, 90007, 90008, 90010, 90011, 90012, 90013, 90014, 90015, 90016, 90017, 90018, 90019, 90021, 90023, 90024, 90026, 90028, 90031, 90032, 90033, 90037, 90038, 90044, 90045, 90049, 90057, 90058, 90059, 9

Tier 2: 90004, 90020, 90027, 90029, 90034, 90036, 90039, 90041, 90042, 90046, 90047, 90048, 90065, 90066, 90066, 90073, 90247, 90248, 90291, 90501, 90710, 91040, 91042, 91303, 91304, 91306, 91307, 91324, 91355, 91340, 91342, 91345, 91366, 91367, 91371, 91401, 91405, 91406, 91411, 91423, 91601, 91602, 91604, 91065, 91606, 91607

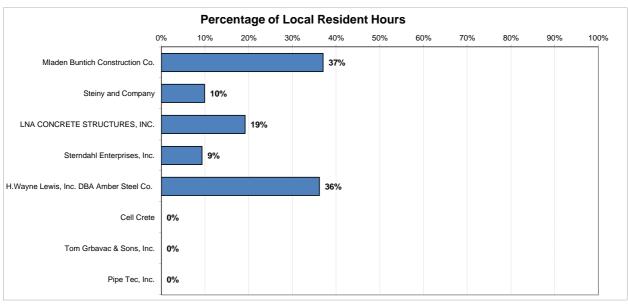
Disadvantaged: Work hours performed by any individual whose primary place of residence is within the City of Los Angeles and who prior to commencing work on a Covered Project, has been certified by the Jobs Coordinator as either:

(a) having a household income of less than 50% of the Area Median Income (AMI), or

(b) faces at least one of the following barriers to employment: being homeless, receiving public assistance, lacking a GED or high school diploma, having a history of involvement with the justice system, being a single parent, or suffering from chronic unemployment or underemployment.

Local Apprentice: Work hours performed by an apprentice who is indentured in a bona fide Labor/Management construction apprenticeship program, registered and approved by the State of California Department of INdustrial Relations or Division of Apprenticeship Standards (DAS) and whose primary place of residence is within Tier 1 or 2 zip code areas.

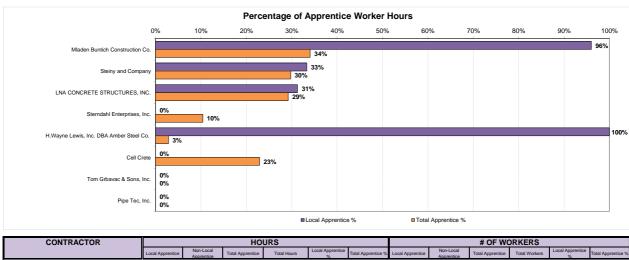
CENTRAL OUTFALL SEWER (COS) REHABILITATION SLAUSON AVE TO VERNON Contractor Summary for Local Residents (DEC 2014 -- FEB 2016)



CONTRACTOR		HOU	JRS		# OF WORKERS				
	Local	Non-Local	Total	Local %	Local	Non-Local	Total	Local %	
Mladen Buntich Construction Co.	5,887	10,017	15,904	37%	13	24	37	35%	
Steiny and Company	12	109	121	10%	1	6	7	14%	
LNA CONCRETE STRUCTURES, INC.	150	632	782	19%	3	19	22	14%	
Sterndahl Enterprises, Inc.	60	583	643	9%	3	32	35	9%	
H.Wayne Lewis, Inc. DBA Amber Steel	51	90	141	36%	3	9	12	25%	
Cell Crete	0	531	531	0%	0	5	5	0%	
Tom Grbavac & Sons, Inc.	0	8	8	0%	0	1	1	0%	
Pipe Tec, Inc.	0	10	10	0%	0	1	1	0%	
TOTALS	6,160	11,979	18,139	34%	23	97	120	19%	

Local: Work hours performed by individuals whose primary residence is within Tier 1 or 2 zip code areas.

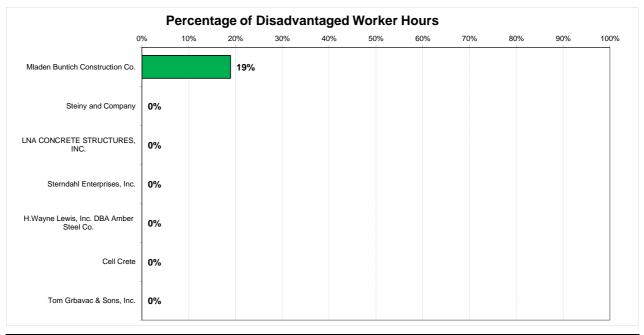
CENTRAL OUTFALL SEWER (COS) REHABILITATION SLAUSON AVE TO VERNON AVE SZC12534 Contractor Summary for Apprentices (DEC 2014 -- FEB 2016)



	Local Apprentice	Non-Local Apprentice	Total Apprentice	Total Hours	Local Apprentice %	Total Apprentice %	Local Apprentice	Non-Local Apprentice	Total Apprentice	Total Workers	Local Apprentice %	Total Apprentice %
Mladen Buntich Construction Co.	5,204	216	5,420	15,904	96%	34%	6	2	8	37	75%	22%
Steiny and Company	12	24	36	121	33%	30%	1	1	2	7	50%	29%
LNA CONCRETE STRUCTURES, INC.	72	157	229	782	31%	29%	1	4	5	22	20%	23%
Sterndahl Enterprises, Inc.	0	67	67	643	0%	10%	0	5	5	35	0%	14%
H.Wayne Lewis, Inc. DBA Amber Steel	4	0	4	141	100%	3%	1	0	1	12	100%	8%
Cell Crete	0	122	122	531	0%	23%	0	1	1	5	0%	20%
Tom Grbavac & Sons, Inc.	0	0	0	8	-	0%	0	0	0	1	-	0%
Pipe Tec, Inc.	0	0	0	10	-	0%	0	0	0	1	-	0%
TOTALS	5,292	586	5,877	18,139	90%	32%	9	13	22	120	41%	18%

Local Apprentice: Work hours performed by an apprentice who is indentured in a bona fide Labor/Management construction apprenticeship program, registered and approved by the State of California Department of Industrial Relations or Division of Apprenticeship Standards (DAS) and whose primary place of residence is within Tier 1 or 2 zip code areas.

CENTRAL OUTFALL SEWER (COS) REHABILITATION SLAUSON AVE TO Contractor Summary for Disadvantaged Workers (DEC 2014 -- FEB 2016)



CONTRACTOR								
		HOU	RS	# OF WORKERS				
	Disadvantaged	Non-Target	Total	Disadvantaged %	Disadvantaged	Non-Target	Total	Disadvantaged %
Mladen Buntich Construction Co.	3,010	12,895	15,904	19%	2	35	37	5%
Steiny and Company	0	121	121	0%	0	7	7	0%
LNA CONCRETE STRUCTURES, INC.	0	782	782	0%	0	22	22	0%
Sterndahl Enterprises, Inc.	0	643	643	0%	0	35	35	0%
H.Wayne Lewis, Inc. DBA Amber Steel	0	141	141	0%	0	12	12	0%
Cell Crete	0	531	531	0%	0	5	5	0%
Tom Grbavac & Sons, Inc.	0	8	8	0%	0	1	1	0%
TOTALS	3,010	15,129	18,139	17%	2	118	120	2%

Disadvantaged: Work hours performed by any individual whose primary place of residence is within the City of Los Angeles and who prior to commencing work on a Covered Project, has been certified by the Jobs Coordinator as either:

(a) having a household income of less than 50% of the Area Median Income (AMI), or

(b) faces at least one of the following barriers to employment: being homeless, receiving public assistance, lacking a GED or high school diploma, having a history of involvement with the justice system, being a single parent, or suffering from chronic unemployment or underemployment.